

2321 Michael Drive Newbury Park, CA 91320-3233

877 Beads4U (877-232-3748)

Phone: 805•499•1377 Fax: 805•499•7923 E-mail: ctripp@creativecastle.com

Store Hours

Tue - Sat 10 - 6pm Sunday 12 - 5pm Sunday Monday Closed



Dear Beading Friends,

Newsletter

Finter '17

(Fall-Winter)



Happy Finter! I can't believe we are in the last season of 2017. This will conclude our 29th year in business. We are still looking for

a buyer to add their special touch to Creative Castle. So if you can help me spread the word, I would appreciate it.

This season we have several returning teachers and many trunk shows and other events for you. We are offering 4 special beading days in addition to our regular BATC on the second Tuesday of each month. Be sure to check out our Events page on our website as well as the calendar page on the last page of this newsletter.

We will be having a Labor Day Clearance sale September 1-10. There will be continuing markdowns as the sale continues so shop early for the best selection and often for great savings.

We are raising money for MANNA again this year. MANNA, our local food bank, helps families throughout the Conejo Valley. Our MANNA Fund Raiser will be November 7-12. Come Donate, Shop and Save. A \$5 donation gets you a 10% discount on your shopping trip, for a \$10 donation you will receive a \$20% discount, a \$25 donation earns a 30% discount and for a \$40 donation you will receive 40% off your purchase. I hope you will support this charity. Last year we collected over \$1,400 in donations and gave away over \$6000 in discounts. I hope we can do this again this year. Thank you in advance for your generosity.

Please let us know if there is any beading need you have; we would like the opportunity to help. It is our goal to provide you with not only wonderful merchandise but also a fabulous environment in which to discover it as well as an extraordinary shopping experience.

Happy beading,





Come visit and see our wonderful Trunk Shows and events!

Labor Day Clearance Sale - September 1st-10th Teresa Meister Trunk Show - September 8th-10th Crystal Trunk Show with Beyond Beadery- September 22nd-24th

> Tom Boylan Trunk Show October 1st-8th Robin Nadon Lampwork Trunk Show October 7th Huib Petersen Trunk Show - October 13th-15th

Amee Sweet-McNamara Trunk Show - October 27th-29th

Nancy Cain Trunk Show November 3rd-5th MANNA Fundraiser - November 7th-12th Diane Dennis Trunk Show November 10th-12th


Shelley Nybakke Trunk Show - December 1st-3rd New Year's Eve Bead Day - December 31st

(All trunk shows during regular store hours unless noted otherwise)









Teresa Meister

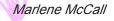


Amee Sweet-McNamara













Nancy Cain



Inside this issue: September October November December Techniques...Classes and MORE!



"We know what we are, but know not what we may be."



Corinne Loomer

Bead Embroidery Independent Study



\$150.00 for series + supplies OR \$50.00 per class + supplies

Tue 9/5 (11-3) AND Tue 10/3 (11-3) AND Tue 11/7 (11-3) AND Tue 12/5 (11-3)

Prerequisites: Peyote Skill Level: All Skill Levels Technique:

Peyote, Bead Embroidery

Love Bead Embroidery? Crazy Quilting? Just sewing beads on clothes? Are you stuck on where to take what you love to do to the next level? Then maybe a course of Independent Study is just what you need to get you going on your own creative path. Unlike a highly structured class, this course allows you to be in control of your vision. The aim of this course of study is to help you stay focused, work independently, plan your creation, organize your ideas and learn how to make them a reality. Every month we'll discuss various topics about Bead Embroidery and how to make it work for you.

Beading Special Beading at the Castle

Sat 9/2 AND Sat 9/30 (11am-5pm)

Labor Day Clearance Sale

Fri 9/1-Sun 9/10 (during regular store hours)

Trunk Show of Teresa Meister's Kits & Patterns

Fri 9/8-Sun 9/10 during regular store hours)

Teresa Meister

Take 2 classes for \$185.00 • Take 3 classes for \$275.00

Hidden Hearts

Fri 9/8 (10-5)

\$95.00 + supplies Bracelet Prerequisites: Intermediate Beadweaving Experience Skill Level: Intermediate/Advanced

> Technique: Unique Off-loom Stitch

Learn a novel thread path using 15/0 seed beads, 3mm round beads and 3mm bicone crystals. Two rows of hidden heart shapes form a lacey line down

the bracelet's center. Finish with a tapering at each end of the clasp.

Edwardian Whisper Sat 9/9 (10-5) \$95.00 + supplies



Prerequisites: Circular Brick Stitch, Ladder Stitch Skill Level: Intermediate/Advanced Technique: Circular Brick Stitch. Ladder Stitch Learn to make this circular brick stitch pendant composed of 15/0

seed beads, pearl petals and leaves. Create ladder stitch straps in one piece or segments, alternating with 6mm pearl wrapped loops connected with jump rings.

Dream Goddess

Sun 9/10 (10-5) \$95.00 + supplies Necklace

Prerequisites: Circular Brick Stitch,

> Ladder Stitch Skill Level: Intermediate/Advanced Technique: Circular Brick Stitch, Ladder Stitch

This haunting beauty is fashioned from round crystals, 10mm pearls, 3.4mm drop beads and 15/0 and 8/0 seed beads using circular brick stitch. The uniquely stitched straps are evocative of ancient Roman jewelry and its distinctive display of sensuous color and form.

Carole Tripp

Peyote Bracelet



Wed 9/13 (10-1) OR (6-9) \$25.00 + supplies

Prerequisites: None Skill Level: All Skill Levels Technique: Peyote

Learn flat even count peyote stitch or practice your newly acquired skills while making this bracelet. Learn how to read a graph, make a picot edging and more.

RAW Embellished Bracelet



Wed 9/27 (10-1) OR (6-9)

\$25.00 + supplies Prerequisites: None Skill Level: All Skill Levels Technique: RAW

Learn right angle weave while crafting this beautiful bracelet. Students will learn to embellish RAW with crystals and attach a tube clasp. The abbreviation for right angle weave is RAW.

Jo Ellen Lee

Traditional Knotting with a **Contemporary Twist**



Learn to knot a strand of pearls

Thu 9/14 (6-9) \$30.00 + supplies Prerequisites: None Skill Level: All Skill Levels Technique: Knotting

like a professional, make a double strand, or extended length necklace. Add crystals, gemstones or glass beads, to make a truly fantastic piece!

Swarovski Trunk Show

Fri 9/22-Sat 9/24 (during regular store hours)

Private Lessons

\$25.00 per hour 2 hour minimum

Take private lessons on any of the basic classes, get help with a class project.

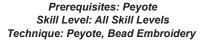
Schedule one of our experienced bead artisans to assist you for a successful project outcome.

Registration

- Register by phone or in person.
- Pre-registration and payment in full at time of registration is required for all classes and workshops.
- Classes will cancel if not full and a refund given.
- 3 weeks notice of cancellation prior to a class taught by a guest instructor is required. Credit will be given toward a future class if the space can be filled.
- 72 hours notice of cancellation prior to other classes is required to receive credit toward a future
- Cancellations after 72 hour notice will receive credit for 1/2 class fee toward a future class.
- No show =- no credit

Corinne Loomer

Bead Embroidery Independent Study



\$150.00 for series + supplies OR \$50.00 per class + supplies



Unlike a highly structured class this course allows you to be in control of your vision. The aim of this course of study is to help you stay focused, work independently, plan your creation, organize your ideas and learn how to make them a reality. Every month we'll discuss various topics about Bead Embroidery and how to make it work for you.

Tue 9/5 (11-3) AND Tue 10/3 (11-3) AND Tue 11/7 (11-3) AND Tue 12/5 (11-3)

October

Tom Boylan Trunk Show Sun 10/1 AND Tue 10/3 - Sun 10/8 (during regular store hours)

Wed 10/4 (10-5)

\$95.00

+ supplies

Prerequisites:

RAW, PRAW, Odd-

Robin Nadon Lampwork Trunk Show Sat 10/7 (during regular store hours)

Huib Petersen Trunk Show Fri 10/13 - Sun 10/15 (during regular store hours)

Sabine Lippert

Take 2 classes for \$185.00 ♦ Take 3 classes for \$275.00 Take 4 classes for \$360.00 ♦ Take all 5 classes for \$445.00

La Signora



La Signora has a nice versatile bezel for the rivolis that are

connected

Advanced Technique: Stitch, PRAW with delicate links. The neckchain wonderfully compliments the pendant.

Intermediate/

count Peyote Skill Level: CRAW, Chenille

Student's Choice of past projects

Thu 10/5 (10-5) \$95.00 + supplies

Prerequisites & Techniques: See Individual Class Skill Level: Intermediate/Advanced

Students choose one of 10 classes previously taught that are listed on the web page class description. When you click on the name you will see a complete description of that class.

Florals

Florine

Fri 10/6 (10-5) \$95.00 + supplies Prerequisites: RAW,

PRAW, Odd-count Peyote Skill Level: Advanced Technique: CRAW, Chenille Stitch, Pevote. PRAW

Florine Flowers are made from a nice combination of CRAW and Peyote, creating flowers in different shapes and sizes. They are attached to a beaded neckchain.

Versailles

Sat 10/7 (10-5) \$95.00 + supplies

Prerequisites: RAW, Odd-count Peyote Skill Level: Intermediate Technique:


Raw, Odd-count Peyote, Netting

Versailles shows an easy way to bezel Rivolis with the help of half Tilas. The single parts are connected in a way, that this necklace will always fit, no matter if you want to make it short or long.

Huib Petersen

Take both classes for \$270.00

Gearshift Bracelet





Prerequisites: Peyote with Increasing & Decreasing Skill Level: Intermediate

Technique: Peyote, Herringbone, RAW, Embellishment

Use floral beading techniques and geometry to

create this steampunk bracelet. Learn the math of

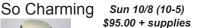
Sat 10/14 (10-5) AND Sun 10/15 (10-5)

\$180.00 + supplies Prerequisites:

Peyote, Herringbone, Brick Skill Level: Intermediate/Advanced Technique: Peyote

& other off-loom Stitches Explore different sculpted designs in

beaded flowers using a variety of off-loom designing even and uneven gears for other projects. beading techniques. See the website for homework





Prerequisites: CRAW, Odd-count Peyote Skill Level: Intermediate

Technique: Hubble Stitch, CRAW, Odd-count Peyote

So Charming combines Hubble Stitch and CRAW. The playful pendant allows for different variations. No knowledge in Hubble stitch required, but students need to be familiar with CRAW.

Linda Kavalsky

Prongs & More



Sun 10/21 (10-5) \$80.00 + supplies + \$12 materials fee Prerequisites: Some Wire Work Skill Level:

Beginner Technique: Sheet Metal Manipulation, Fusing, Soldering Learn to make prongs to hold stones, solder pieces together and use acrylics and silver and gold foil while creating a unique pendant or pin.

Amee Sweet-McNamara

Indulgence Earrings



Fri 10/27 (10-5) \$95.00 + supplies +\$60.00 class kit Prerequisites:

Needle & Thread Handling Skill Level: Beginner Technique: Soutache Embroidery, Bead Embroidery, Use of Shibori

Ribbon

See website for description and requirements.

Fifty Shades of Pai



Sat 10/28 (10-5) \$95.00 + supplies + \$75.00 class kit Prerequisites: Needle

& Thread Handling Skill Level: All Skill Levels

Technique: Soutache Embroidery

Explore beginning to advanced textile techniques of soutache embroidery. See web page for description and requirements.

Take 2 classes for \$185.00 Take 3 classes for \$275.00

Monkey Puzzle Cuff



Sun 10/29 (10-5) \$95.00 + supplies + \$95.00 class kit Prerequisites: Needle & Thread

Handling Skill Level: Adventurous beginner/Intermediate Technique: Soutache Embroidery, Bead Embroidery, Kumihimo

Learn new techniques and explore new color combinations and asymmetrical designs while creating this cuff.

Carole Tripp

Square Stitch Bracelet



Prerequisites: None Wed 10/18 (10-1) OR (6-9) Skill Level: Beginner \$25.00 + supplies Technique: Square Stitch

Learn the basics of this off loom stitch while making a bracelet. Square stitch has the look of loom work without those pesky warps. This technique is perfect for small

pieces without warping a loom. Students will learn how to attach a clasp. N'debele while making this fashionable bracelet.

Herringbone Bracelet



Wed 10/25 (10-1) OR (6-9) \$25.00 + supplies Prerequisites: None Skill Level: All skill levels Technique: Tubular Herringbone

Learn tubular herringbone also known as

Amee **Sweet-McNamara**

Trunk Show

Fri 10/27-Sun 10/29

(during regular store hours)



MANNA Fundraiser

Tue 11/7 - Sun 11/12 (during regular store hours)

Nancy Cain Trunk Show

Fri 11/3 - Sun 11/5

(during regular store hours)

Diane Dennis Trunk Show

Fri 11/10 - Sun 11/12

(during regular store hours)

Wancy Cain

Take 2 classes for \$185.00 ♦ Take 3 classes for \$275.00

Sea Flower



Fri 11/3 (10-5) \$95.00 + supplies Prerequisites: Peyote Skill Level: Intermediate/ Advanced Technique: Peyote

Learn a new technique I developed called Pinch-in-the-Ditch. It is related to stitch-in-the-ditch but with a new twist. Create structural shapes around three 14mm Swarovski rivoli stones with seed beads and circular peyote stitch.

Knick Knack Necklace



(10-5) \$95.00 + supplies Prerequisites: Oddcount & Circular Peyote Skill Level:

Intermediate/Advanced Technique: Odd-count & Circular Peyote

Make this lariat style necklace suspended with a square knot. The components are made with my newest technique called Pinch-in-the-Ditch which increases the structure of a piece and creates a 45 degree angle off existing bead work.

Couture Cuff



Sun 11/5 (10-5) \$95.00 + supplies

Prerequisites: Peyote Skill Level: Intermediate/Advanced Technique: Peyote

Couture Cuff is a beautifully sophisticated statement piece handcrafted in structural peyote. The structure of the cuff's channel is stitched with an inventive technique that I developed called Pinch-in-the-Ditch.

Corinne Loomer

Bead Embroidery Independent Study



Tue 9/5 (11-3) AND Tue 10/3 (11-3) AND Tue 11/7 (11-3) AND Tue 12/5 (11-3)

\$150.00 for series + supplies OR \$50.00 per class + supplies Prerequisites:
Peyote
Skill Level:
All Skill Levels
Technique:
Peyote,
Bead Embroidery

Unlike a highly structured class this course allows you to be in control of your vision. The aim of this course of study is to help you stay focused, work independently, plan your creation, organize your ideas and learn how to make them a reality. Every month we'll discuss various topics about Bead Embroidery and how to make it work for you.

Marlene McCall

Rinas



Sun 11/19 (12:30-4:30) \$40.00 + supplies Prerequisites: Beading Basics/Basic Wire Skill Level: All Skill Levels Technique: Wire Manipulation

Come learn to make a variety of rings using copper, silver-filled, sterling silver or gold filled wire. By the time you leave your will have rings on just about every finger and maybe a couple of toes!

Diane Dennis

Take 2 classes for \$185.00 ♦ Take 3 classes for \$275.00

Sweet Thang Bracelet



Fri 11/10 (10-5) \$95.00 + supplies Prerequisites: Odd & Even count &Tubular Peyote Skill Level: Intermediate Technique: Peyote

The Sweet Thang Bracelet is just plain fun. Use crystal coin pearls in a non-traditional fashion. Add a bit of bling with some crystals, using multiple sizes, shapes and colors of seed beads and a self-closure and your off rockin' where ever you go!

Dream a Little Dream



Sat 11/11
(10-5)
\$95.00 + supplies
Prerequisites: Circular &
Tubular Peyote
Skill Level:
Intermediate/Advanced
Technique: Peyote

This piece is the result of playing around with bezeling a large crystal pearl. Learn to make the beaded circles and connect them to the layered and crystal embellished pearl bezels you also create. You can adjust the length of this necklace by adding additional beaded circle for a custom fit.

Faux Marcasite Bracelet



Sun 11/12 (10-5) \$95.00 + supplies

Prerequisites:
Peyote
Skill Level:
Intermediate/Advanced
Technique: Peyote

Using a combination of different sizes and shapes of seed beads and the newer Demi beads create this elegant bracelet. Stitch a dual layered focal point with a Rose Monteé and Swarovski crystal rounds, connecting half-loops to the focal for the bracelet band.

Jo Ellen Lee

Traditional Knotting with a Contemporary Twist

Thu 11/16 (6-9) \$30.00 + supplies

Prerequisites: None Skill Level: All Skill Levels Technique: Knotting

Learn to knot a strand of pearls like a professional. Add crystals, gemstones or glass beads, to make a truly fantastic piece!

Liz Smith

Beads, Bezels & Bails, Oh My!



Sat 11/25 (10-5) \$75.00 + supplies

Prerequisites: Peyote Skill Level: All Skill Levels Technique: Peyote

Create three or more projects while exploring geometric beadwork and design, as well as some basic bezeling. Work with a color palette that is wild or elegant, and learn how to adapt components to other projects.

Small Business Saturday Open House



Sat 11/25 (during regular store hours)

December

Enough is **Enough**



a special layered bracelet.

Fri 12/1 (10-5)
\$95.00 + supplies
Prerequisites: RAW
Skill Level:
Intermediate
Technique:
Embellished RAW, Layered RAW

you can't stop at just one! Right Angle Weave Makes a great bracelet or necklace.

Hanky Panky



\$95.00 + supplies Prerequisites: RAW Skill Level:Intermediate Technique: RAW, Layered RAW

Sat 12/2 (10-5)

Night Moves



Sun 12/3 (10-5) \$95.00 + supplies Prerequisites: RAW Skill Level: Intermediate Technique: RAW, Layered RAW

Brand new for 2017, this all Right Angle Weave bracelet has some amazing embellishment just for fun.

Shelley Nybakke Trunk Show

This bracelet is so much fun to make, that

done with an interesting twist that makes this

Fri 12/1-Sun 12/3 (during regular store hours)

Last Minute Present Day Sat 12/16

A little bit of CRAW, RAW and throw in some Peyote.

Sat 12/16 (11-5)

New Year's Eve Bead Day

Sun 12/37 (noon-5)

Corinne Loomer

Bead Embroidery Independent Study



Tue 9/5 (11-3) AND Tue 10/3 (11-3) AND Tue 11/7 (11-3) AND Tue 12/5 (11-3)

Prerequisites: Peyote Skill Level: All Skill Levels Technique:

Peyote, Bead Embroidery

\$150.00 for series + supplies OR \$50.00 per class + supplies

Love Bead Embroidery? Crazy Quilting? Just sewing beads on clothes? Are you stuck on where to take what you love to do to the next level? Then maybe a course of Independent Study is just what you need to get you going on your own creative path. Unlike a highly structured class this course allows you to be in control of your vision. The aim of this course of study is to help you stay focused, work independently, plan your creation, organize your ideas and learn how to make them a reality. Every month we'll discuss various topics about Bead Embroidery and how to make it work for you.

Carole Tripp

Loom Beading



Wed 12/27 (12:30-4:30) \$35.00 + supplies Prerequisites: None Skill Level: Beginner Technique: Loom

Learn to warp a small loom, weave and finish off a bracelet. Various ways of finishing will be discussed.

Technique Classes

Beading Basics with Marlene McCall

Beading Basics I

Learn the fundamentals of basic bead stringing AND basic wire-wrap techniques. Supplies, findings and tools are discussed. Learn the basics of stringing using various materials and to work with wire to combine it with chain and beads.

Thu 9/28 (6-9) OR Thu 10/19 (6-9) OR Thu 11/30 (6-9) OR Thu 12/28 (1-4) \$30.00 supplies included

Prerequisites: None Skill Level: Beginner

Beading Basics II

Know the basics but want to make professional looking pieces? Need some information on French wire, cones, crimp covers, wrapping briolettes, bead tips, wiring leather cord and making decorative spirals? Learn these, plus a discussion on finishing your problem pieces.

Thu Dec 7 (6-9) \$30.00 + supplies

Prerequisites: Beading Basics I Skill Level: Advanced Beginner

Seed Bead Weaving Techniques with Carole Tripp

Peyote Bracelet

Wed 9/13 (10-1) OR (6-9)

Learn flat even count peyote stitch or practice your newly acquired skills while making this versatile bracelet. Learn how to read a graph, make a picot edging and attach a multi-strand clasp.

RAW Embellished Bracelet

Wed 9/27 (10-1) OR (6-9)

Learn right angle weave while crafting this beautiful bracelet. Students will learn to embellish RAW with crystals and attach a tube clasp. The abbreviation for right angle weave is RAW.

\$25.00 per individual class + supplies

Square Stitch Bracelet

Wed 10/18 (10-1) OR (6-9)

Learn the basics of this off loom stitch while making a bracelet. Square stitch has the look of loom work without those pesky warps. This technique is perfect for small pieces without warping a loom. Students will learn how to attach a clasp.

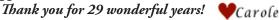
Herringbone Bracelet

Wed 10/25 (10-1) OR (6-9)

Learn tubular herringbone also known as N'debele while making this fashionable bracelet.

I would like to take this opportunity to thank each of you for shopping and taking classes at Creative Castle.

Your continued support allows us to continue to do what we love to do.



屮



	Maria	T	10/a d	Thu	F.	Cat	Cour
	Mon	Tue	Wed	Thu	Fri	Sat	Sun 3
S	eptember			AY Clearance SALE! (9/1-9/10)	•	2 Beading Special Beading at the Castle (11-5)	S
4	CLOSED	5 Corinne Loomer Bead Embroidery Inde- pendent Study (11-3)	6	7	8 Teresa Meister Hidden Hearts Bracelet (10-5)	9 Teresa Meister Edwardian Whisper Necklace (10-5) k Show of Teresa's Kits & Pal	10 Teresa Meister Dream Goddess Necklace (10-5)
11	CLOSED	12 Beading at the Castle (11-3)	Carole Tripp Peyote Bracelet (10-1) OR (6-9)	14 Jo Ellen Lee Traditional Knotting with a Contemporary Twist (6-9)	15	16	17
18	CLOSED	19	20	21	22	23	24
25	CLOSED	26	27 Carole Tripp RAW Embellished Bracelet (10-1) OR (6-9)	28 Marlene McCall Beading Basics (6-9)	29	30 Beading Special Beading at the Castle (11-5)	N b
	October						Tom Boylan Trunk Show
2	CLOSED	Corinne Loomer Bead Embroidery Independent Study(11-3)	4 Sabine Lippert La Signora (10-5)	5 Sabine Lippert Student's Choice of Past Proiects (10-5) om Boylan Trunk Show Sun	6 Sabine Lippert Florine (10-5)	7 Sabine Lippert Versailles (10-5) Robin Nadon Trunk Show	8 Sabine Lippert So Charming (10-5)
9	CLOSED	10 Beading at the Castle (11-3)	11	12	13 Huib Petersen Gearshift Bracelet (10-5)	14 Huib Petersen Florals (10-5) Show of Huib Petersen Jewe	Huib Petersen Florals (10-5) (cont.)
16	CLOSED	17	18 Carole Tripp Square Stitch Bracelet (10-1) OR (6-9)	Marlene McCall Beading Basics (6-9)	20	21 Linda Kavalsky Prongs and More (10-5)	22
23	CLOSED 30	OPEN (10-4) 31	25 Carole Tripp Herringbone Bracelet (10-1) OR (6-9)	26	Amee Sweet-McNamara Indulgence Earrings (10-5)	28 Amee Sweet-McNamara Fifty Shades of Pai (10-5) how of Amee's Kits, Patterns	Amee Sweet-McNamara Monkey Puzzle Cuff (10-5)
٨	lovember		1	2	Nancy Cain Sea Flower (10-5)	Nancy Cain Knick Knack Necklace (10-5) Show of Nancy Cain Kits & P	Nancy Cain Couture Cuff (10-5)
6	CLOSED	7 Corinne Loomer Bead Embroidery Independent Study (11-3)	8	9	10 Diane Dennis Sweet Thang Bracelet (10-5)	Diane Dennis Dream a Little Dream (10-5) Trunk Show of Diane Dennis K	12 Diane Dennis Faux Marcasite Bracelet (10-5)
13	CLOSED	14 Beading at the Castle (11-3)	15	16 Jo Ellen Lee Traditional Knotting with a Contemporary Twist (6-9)	er November 7-12 17	18	Marlene McCall Rings (12:30-4:30)
20	CLOSED	21	22 OPEN 10-3	23 CLOSED FOR THANKSGIVING	24	25 Liz Smith Beads, Bezels & Bails, Oh My!	26 Beading Special Beading at the Castle (1-4)
27	CLOSED	28	29	30 Marlene McCall Beading Basics (6-9)			
L	December				1 Shelley Nybakke Enough is Enough (10-5)	2 Shelley Nybakke Hanky Panky (10-5) ow of Shelley Nybakke's Kits	3 Shelley Nybakke Night Moves (10-5)
4	CLOSED	5 Corinne Loomer Bead Embroidery Independent Study (11-3)	6	Marlene McCall Beading Basics II (6-9)	8	9	10
11	CLOSED	` ′	13	14	15	16 Last Minute Present Day (11-5)	17
18	CLOSED	19	20	21	22	23	24 CLOSED CHRISTMAS EVE
	CLOSED FOR	26	27 Carole Tripp Loom Beading (12:30-4:30)	28 Marlene McCall Beading Basics (1-4)	29	30	31 New Year's Eve Bead Day noon-5